

What is CBS NewspathNow? 2
Main Menu
Home 3
Trending Now
Now on Newspath
What's Live Now
Editorial Information
Connect Now
Technical Support
Live Chat
EVA
CBS 4
Copy or Print Scripts 6
Video Player 7
Metadata 8
How to Search9
Categories 14
Downloads 15

```
Affiliate Tab ---- 16
Upload ---- 17
Wires Tab ---- 18
Secondary Home Page Menu
Meet the Staff ---- 18
Regions ---- 18
Affiliate Directory ---- 18
Resources ---- 19
Broadcast Marketing ---- 19
Technical and Administrator Information ---- 20
Web Agent ---- 20
IPs and Ports ---- 20
Station Administrator ----- 21
```





# What is CBS NewspathNow?

<u>CBS NewspathNow</u> is your home for editorial information and guidance from CBS News and the news video distribution page for CBS affiliates, the network, and its clients. Here you will find breaking news, features, medical stories, CBS entertainment clips, promos, live bump shots, sweeps pieces, web material, as well as a contribution page to upload your stories to other CBS stations and the network.

New to CBS or to the CBS Newspath Now website? Take a moment to familiarize yourself with the site. It is very user friendly, but should you have any questions please read through the following how-to for details.



### Main Menu - Home

The Home page is your jumping off point to a wealth of CBS editorial information and video including the following:

- Trending Now a list of the most often viewed videos in the past six hours
- NOW on Newspath the latest reporter packages
- What's Live Now live bump shots and satellite downlink information
- The latest clips from CBS Entertainment, Web Extras, and Animation and Graphics
- Editorial Information click on the blue bars on the right hand side of the page to view the latest news coverage plan (Newspath Planner), outlooks for regional news, sweeps stories, sports, network show tosses (Tie-In Notes), and info on Web Extra stories.
- Connect Now sign up for emailed news alerts and follow CBS Newspath on social media.
- Technical Support 24/7 support is available by calling 877-814-8557 or by emailing <a href="mailto:support@newspathnow.com">support@newspathnow.com</a>
- LiveChat click on the red LiveChat button to chat with CBS Newspath headquarters
- Click on the red EVA button to hear Emergency Voice Alert announcements

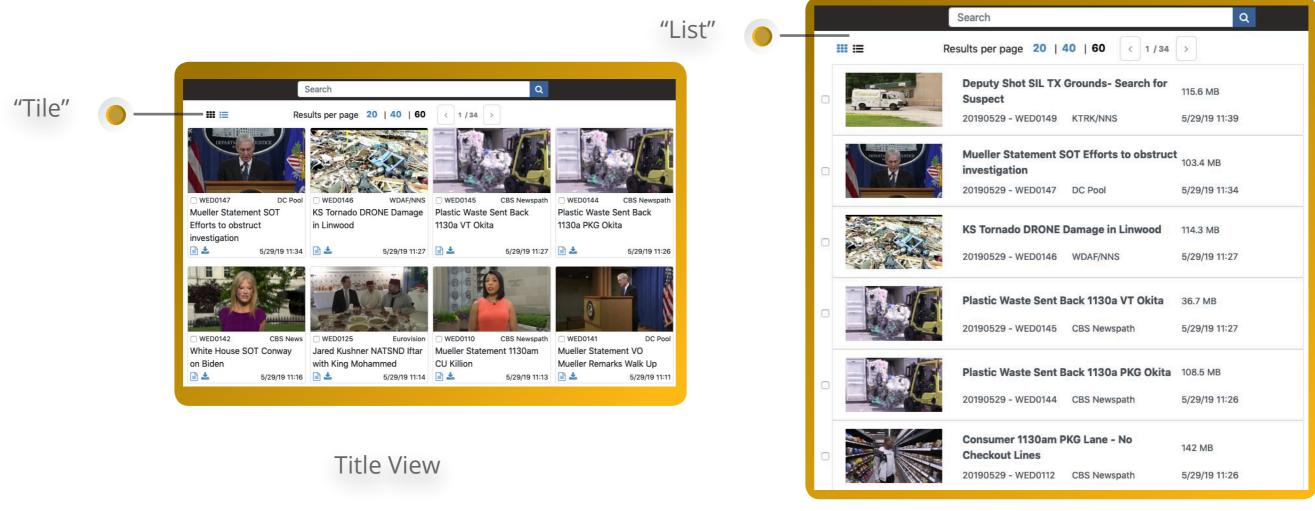




### Main Menu - CBS

Click on the CBS tab to view and download video that has been distributed to you by CBS Newspath. This page also contains script and metadata information for each story.

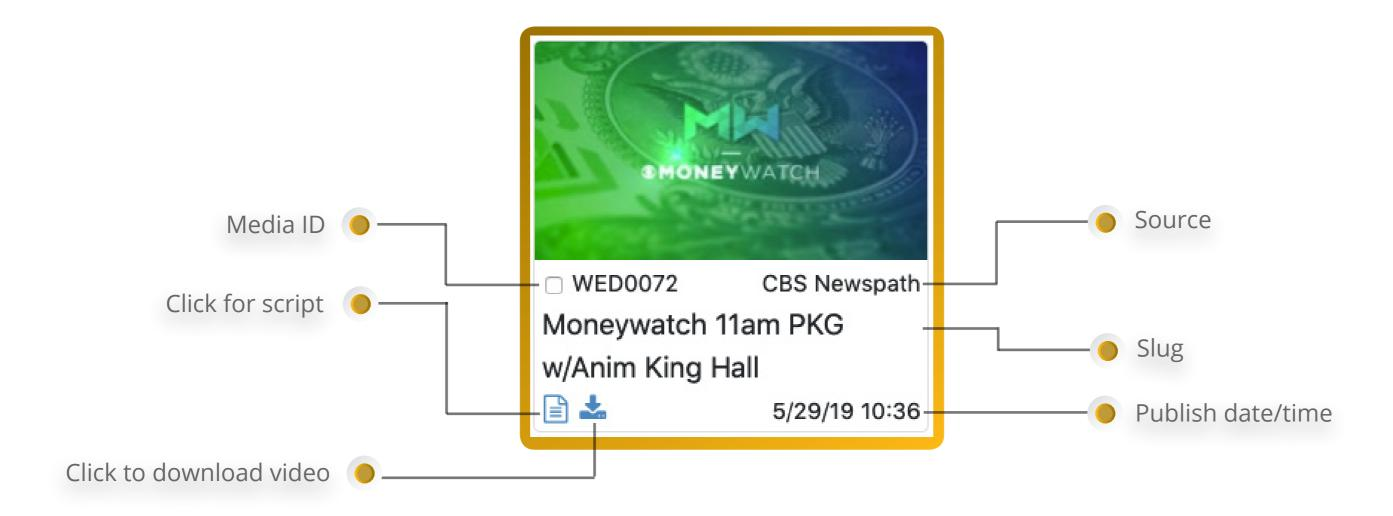
The CBS page can be viewed in the default "Tile" view...or in "List" view:



List View

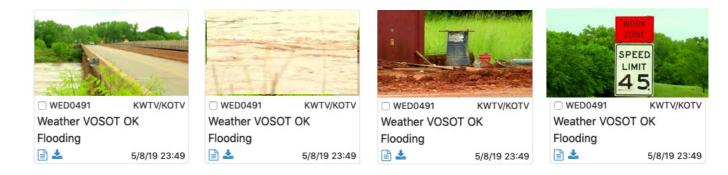


Each story window contains a still photo from the video, the story's Media ID, source, slug, script, download button, and publish date/time:

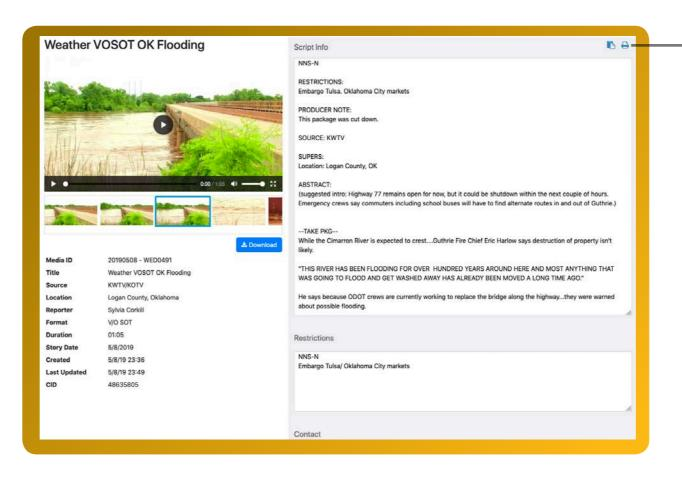




Hover over the still photo to see a sequence of stills to get a quick sense of the video content:



Click on the still to open up a new details page containing the video player, script, metadata, restriction and contact information, and download button:





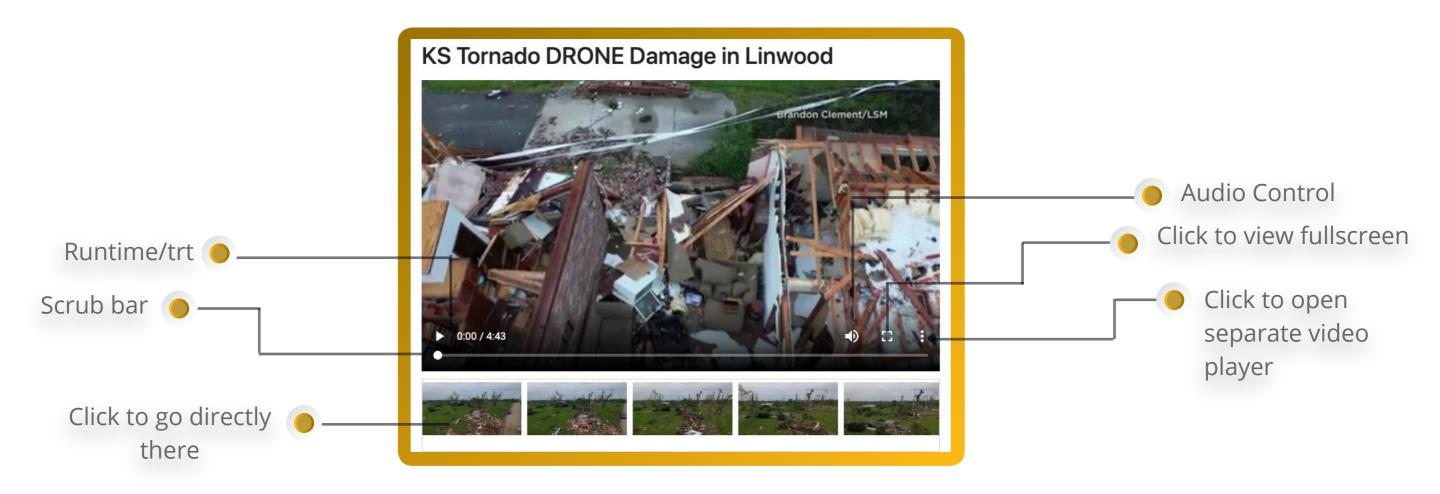


Copy or print the script by clicking on the corresponding icon on the top right of the script.



# Video Player

The video player displays the run time of the video, has video and audio controls, a full screen icon, and picture in picture mode.



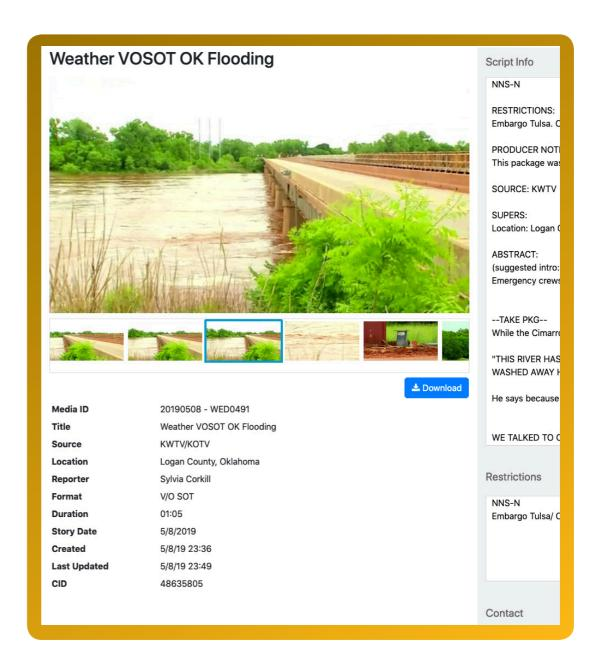
You can scrub through the video or click on the stills below the video to take you directly to that spot in the clip.

Note – the video you watch is a low-res version for viewing purposes only. Downloads provide a high resolution broadcast quality version of the story. Click on the picture in picture icon : to open up a stand alone video player.



## Metadata

The section below the video window contains important story and metadata information including the MediaID (a unique id for that date), source, location, format, duration, and CID (a unique number for that piece of video).





### **How to Search**

CBS Newspath distributes thousands of news, sports, and entertainment clips each week. In addition to the latest news you can search and download video from our extensive video archive.

To search - enter in the story or topic into the Search bar on the CBS tab.



Hit return or click on the magnifying glass to search. The search looks for the word in story slugs, story metadata, and scripts. By default the system searches for stories distributed in the last 30 days.

Multiple word searches are processed as "and" operations, meaning only stories containing **all listed words** will be included in results.

Search results include the **inflectional form** of a word meaning that both the singular and plural form of a noun will be searched for. For example, when searching for *foot*, the query will also return results for *feet*. The inflectional form of verbs will also be queried. For example, *running*, *ran*, and *runner* are various forms of the word *run*.





Words like "an", "all", "as", etc.. are ignored, as search engines usually ignore common and short words.

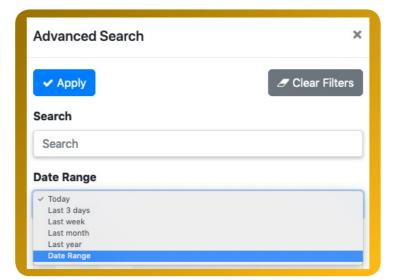
Operator Example	Description
nut	Searches for inflectional forms of the word <i>nut</i>
crank arm crank <b>AND</b> arm	Searches stories containing inflectional forms of the words crank and <i>arm</i> . The keyword <b>AND</b> is optional.
tire <b>OR</b> air	Searches stories containing inflectional forms of the words tire or air.
"reflector bracket"	Perform a phrase search for the phrase "reflector bracket".
hardware -bracket	Searches stories containing inflectional forms of the word hardware but not the word <i>bracket</i> .
+clamp	Searches for the word <i>clamp</i> without generating inflectional forms.
inter*	Searches for words that begin with the prefix <i>inter</i> .
{washer nut}	Searches for stories that contain the words washer in close proximity to the word <i>nut</i> .



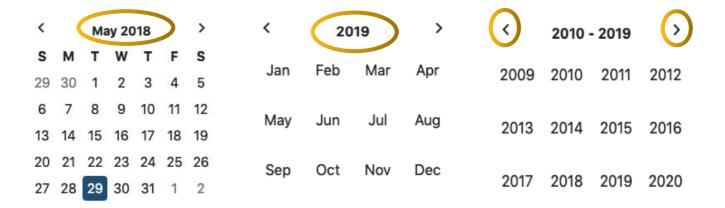
Click on the left hand side of the page to adjust your date range (Today, Last 3 days, Last Week, Last

Year, or Date Range) and/or choose stories by Category.

To put in a custom date range – choose "Date Range."



Click on the Month and Year at the top of the calendar (ex. click on May 2018) to view/choose months in the current year. Click on the year (ex. Click on 2019) to toggle/view/choose previous years.

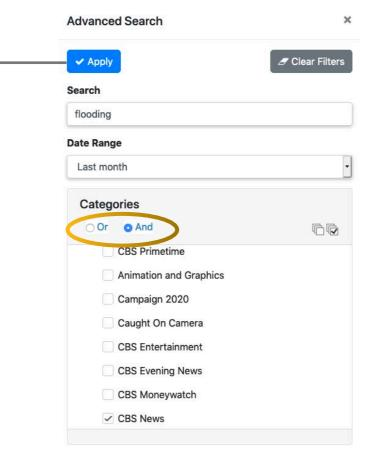






When choosing Categories note that "Or" Categories conducts a broad search for stories that are in any of the categories you choose. "And" Categories is a more specific search for stories that have all categories you choose.

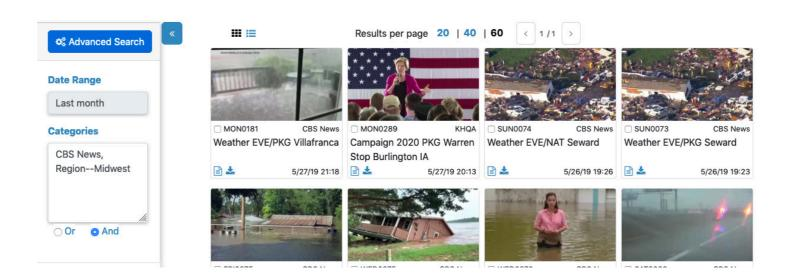
You \*\*MUST\*\* click on the **Apply** button at the top of the page to initiate your search.







Note – your updated search parameters are now displayed on the left hand side of the page. The stories displayed are your results.



The website keeps your search parameters until you change them. To change the search parameters go back into the Advanced Search to change your Date Range and Categories and/or Clear Filters and then you \*\*MUST\*\* hit the button for the changes to take effect.



# **Categories**

All distributed video is categorized to make it easier for you to search/find the video you need. Video can have one or more categories. Use the Advanced Search to search for video by Category.

### Current categories:

CBS Primetime	_	Feature	-	Promos
Animation and Graphics	-	File Video	-	Region-Interna
Campaign 2020	-	Great Video	-	Region-Latin A
Caught on Camera	-	Health/Medical	-	Region-Midwe
CBS Entertainment	_	Insert	-	Region-Northe
CBS Evening News	_	Kicker	_	Region-Southe

- CBS Moneywatch Look-Lives
- CBS news **CBS News Supertease**
- **CBS** Owned Stations
- **CBS This Morning**
- Consumer News
- Custom Closes
- Drone Videos
- Entertainment

- **Network News Promos**
- Newspath Correspondents
- Newspath Sweeps Pieces
- Notable Video

Politics

PKG

- ational
- America
- est
- east
- Region-Southeast
- Region-Southwest
- Region-West
- Specials
- Sports
- Tease
- Undefined
- Weather
- Web Extras



### **Downloads**

AR Flooding DRONE Little

5/29/19 09:47

Rodk AR

Download video directly from the main CBS tab or by clicking into a story and downloading from the details page. See the download icons highlighted below:

| WED0116 | STRINGER

Download



Technical note: If your Engineering or IT department has decided to utilize the Web Agent you can take advantage of accelerated downloads to one single location \*\*AND\*\* you can download multiple files at once. If your browser detects the Web Agent you will be in Advanced Mode and files will automatically download to the location specified by your Engineers/IT staff. If you are in Basic Mode your downloads will go to the location dictated by your browser settings.

Are you in Basic Mode, but you don't know where your files are being downloaded?

In Chrome - click on the vertical ellipses icon i on the top right. Click on Tools>Settings>Advanced>and then Downloads to see the location of your downloads.

In IE - click the Tools button and then select View downloads.

In Safari – click on Safari on the top left menu >Preferences >General. Scan down to File download location.

In Firefox – click on the hamburger icon 🗧 on the top right > Preferences > General. Scan down to Downloads.



### **Affiliate Tab**

Content that is uploaded from your field crews via the Newspath Mobile App is found here.

Don't have the app? Go to the iTunes or Google Play stores and search for Newspath.



Once downloaded you must input your information, including your cellphone number. You must get the affiliation code for YOUR station so your content will only be seen by YOUR station.

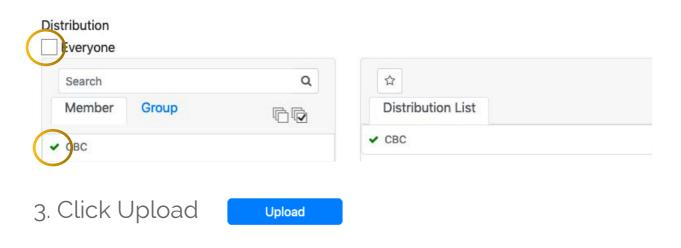
Questions? Call Tech Support at 877-814-8557.



# **Upload**

Send video to a CBS station or CBS Newspath Headquarters via the Upload tab:

- 1. Drag and drop or browse and attach your video. Fill out the Video Information form making sure to include the script and restriction information (including third party video details).
- 2. If you want everyone to receive the video keep the Distribution checked for Everyone Useryone of Stations to receive the video uncheck Everyone and choose the station(s) you want to send the video to.



4. To view the progress of your upload click on



at the bottom of the page.



#### Wires Tab

- Editorial information
- » Planners
- » Outlooks
- » Live info/coordinates

## **Secondary Home Menu**

**Meet the Staff** – Contact info for CBS Newspath staff and correspondents

Regions - Regional producer contact information and a map of the stations in each region

**Affiliate Directory** – Search for CBS stations by call letters, city, or state. Details on each station include call letters, DMA, news email, address, News Director, owner, and website. See example below:

#### CHARLOTTE

#### CHARLOTTE

DMA Rank: 23 Call Letters: WBTV

Email: assignmentdesk@wbtv.com

Address: 1 Julian Price Place, Charlotte, NC 28208

Phone: **704-374-3692** News Director: **Vacant** Owner: **Gray** 

Website: www.wbtv.com Connectivity: LTN



**Resources** – Help Documents contain downloadable Gal16 frequency charts, Harmonic IRD Installation, Tuning, and Genlock Guides, Emergency Voice Alert Guide, Eye Opener Editing Instructions, CBSN Embed Code, Newspath Mobile App How To, the CBS Social Media Permission language, and the CBS Newspath Regions map.

#### **Broadcast Marketing:**

What We Do - Helpful information and email subscription for tie-ins, promos, teases and summaries. Additional info includes how to set up a behind-the-scenes or on-site visit and what to expect during breaking news.

Contacts - Broadcast Marketing contacts, phone numbers, and email addresses

CBS News Polls & Surveys – pdf of the latest



#### **Technical and Administrator Information**

The following information is for your Engineering and/or IT staff:

### Web Agent

The Web Agent is a server installed application that allows for "Advanced" accelerated downloads, the ability to download multiple items at once, a single shared download location, and it prevents duplicate downloads.

Click here for additional details and installation instructions.

#### **IPs and Ports**

IP and Port rules for Firewall Settings.

Ports 80, 443, 8080 must be open outbound to the IP's listed below:

34.200.100.142	192.235.88.98
35.175.170.202	192.235.88.99
44.234.246.116	192.235.88.119
68.64.37.140	198.35.49.97
68.64.43.240	198.35.55.193
89.187.179.141	209.198.193.114
89.187.182.140	209.198.193.115
185.180.13.134	212.102.60.116
192.235.64.6	216.218.217.210

If installing the Web Agent as a shared network resource, note that TCP port 37777 is used for communications between the Agent and users' browsers.



#### **Station Administrator**

Each station must choose an Administrator for their account. This person controls the station account settings through the Admin tab on the newspathnow.com site. The role of the administrator includes the following:

- 1. Adding and deleting station users
- » Each user must have their own credentials.
- » Generic credentials are highly discouraged
- » The administrator can also create additional admins to help manage user accounts
- » MediaBeach Technical Support can create users if an administrator is not available
- 2. Choosing the file naming convention for station downloads. Options and examples below:

Title (default) Holiday VO Memorial Weekend NJ Shore Traffic Aerials.mp4

Date - MedialD 20190524 - FRI0265.mp4

Date - MediaID - Title 20190524 - FRI0265 Holiday VO Memorial Weekend NJ Shore Traffic Aerials.mp4

MediaID – Title FRI0265 Holiday VO Memorial Weekend NJ Shore Traffic Aerials.mp4

MediaID – Title Short FRI0265 HolidayVOMemorialWeekendNJShoreT.mp4

MediaID – Title (31) FRI0265 HolidayVOMemorialWe.mp4



3. Choosing the download file format. Options below:

•
1920x1080i TFF 10Mbps 29.97 AAC stereo L+R 48KHz ***
1920x1080i TFF 10Mbps 29.97 AAC stereo L+R 48KHz
720x480i BFF 4.5Mbps 29.97 AAC stereo L+R 48KHz
1920x1080i TFF 17Mbps 29.97 stereo L+R 48KHz
720x480i BFF 8Mbps 29.97 stereo L+R 48KHz
720x480i BFF 4.5Mbps 29.97 AAC stereo L+R 48KHz
1280x720p 6.0Mbps 59.94 AAC stereo L+R 48KHz
1280x720p 12.0Mbps 59.94 stereo L+R 48KHz
1280x720p 6.0Mbps 59.94 AAC stereo L+R 48KHz
1920x1080i TFF 10Mbps 25.0 AAC stereo L+R 48KHz
720x576i TFF 4.5Mbps 25.0 AAC stereo L+R 48KHz
1920x1080i TFF 17Mbps 25.0 stereo L+R 48KHz
720x576i TFF 8Mbps 25.0 stereo L+R 48KHz
720x576i TFF 4.5Mbps 25.0 AAC stereo L+R 48KHz
1920x1080i TFF 10.0Mbps 25.0 AAC stereo L+R 48KHz
1280x720p 6.0Mbps 50.0 AAC stereo L+R 48KHz
1280x720p 12.0Mbps 50.0 stereo L+R 48KHz
1280x720p 6.0Mbps 50.0 AAC stereo L+R 48KHz

\*\*\*The MP4 1080i file is the default/
mezzanine file and is available for
download as soon as you see the item
on newspathnow.com. Use this format if
your edit system/transcoder can handle
it. All other file types must be requested
for download by your station OR another
affiliate before they are auto transcoded
in the cloud and available for download.